


SUMMARY REPORT 2023





www.readingbarometersa.org

info@readingbarometersa.org

₩ /BarometerSA

f/ReadingBarometerSA

@readingbarometersa

@Readingbarometersa

national-reading-barometer-south-africa

BACKGROUND

The National Reading Barometer project describes adult reading culture and the broader reading ecosystem in South Africa. The project includes two components:

The **National Reading Survey (NRS)** is a nationally representative survey of the adult population aged 16+. It profiles adults' reading practices, preferences and contexts, and includes questions on reading with children, digital reading, library use and language preferences. The Survey was designed to enable limited continuity with the 2016 National Reading Survey run by the South African Book Development Council (SABDC).

The **National Reading Barometer (NRB)** is a new compilation of secondary datasets, plus selected data points from the NRS, that collates and tracks changes in the overall health of the South African reading ecosystem.

The National Reading Survey and Barometer will be repeated in 2026 and 2030.

CONTENTS

Acknowledgements	. 21
Recommendations. Access to reading materials. Reading with children Digital reading Languages. Libraries. Policies Data Further research	18 19 19 19 20
2023 National Reading Barometer National picture Barometer measures	13
Reading cultures	.10
Numbers at a glance	.08
2023 National Reading Survey	
Theory of Change	.02
RationaleObjectives	

This report was published in June 2023 by the Nal'ibali Trust. The project was led by Nal'ibali in partnership with the National Library of South Africa (NLSA).

Published under a Creative Commons BY-NC-SA license.





Report written by Katie Huston, Tara Polzer-Ngwato and Katherine Morse



Design: Gaelen Pinnock | www.polygram.co.za



Communications: Funie Rabambi and team | twenty8zero7

RATIONALE

Why does it matter if people read, or if reading is able to flourish in South African society?

Reading gives us power — to learn new things, tell our stories, and shape our futures. It helps build a stronger, more equal economy and a connected society. It improves educational outcomes, economic opportunities, critical thinking abilities, empathy, civic engagement and child-adult relationships.

Yet this power and payoff remains out of reach for many. South Africa's 2021 PIRLS (Progress in International Reading Literacy Study) results showed that 81% of Grade 4 children cannot read for meaning in any language. The 2023 National Reading Survey found that nearly 3 in 5 homes do not have a single fiction or nonfiction book.

To improve reading in South Africa, a whole of society approach is needed. Adult reading practices, home literacy environments, libraries and community resources, social norms around reading, policies and budget allocations, publishing industry activities and accessible data impact reading — and supporting its growth starts with upto-date information.

By drawing together new research and existing data, this project seeks to spark debate and enable collective decision-making around shared priorities and collaborative action.

OBJECTIVES

The project's goals are to:

Understand reading cultures: describe the diverse reading practices of South African adults



Understand reading motivation and attitudes:

understand why people do or don't read and how they feel about reading.



Understand access: map access to reading materials, by type and language, and unpack barriers to access.



Understand the ecosystem:

map reading ability, policies, budgets and system capacities that enable or constrain the growth of reading.



Track change over time:

track changes since the 2016 National Reading Survey, and when the Survey and Barometer are repeated in 2026 and 2030.



Inform research, policy

and practice: inform and inspire research on reading in South Africa; policy shifts that create a more enabling context for reading; and interventions to promote and strengthen reading.



Theory of Change

To define the survey focus areas and the Barometer dimensions, the project steering committee developed a theory of change. The graphic below shows the project's understanding of how reading cultures develop, deepen and flourish.



If South Africans can functionally read.



If relevant reading materials are easily accessible, in appropriate formats and languages.



If adults are motivated to read, and to read with children, and the benefits of reading are shared by other adults, leaders and influencers such a media, role models.



People read regularly for enjoyment, for information and communication.

Reading ability improves

Increased reading capability further fuels the growth of reading cultures







Access & motivation increase

More people will get access to reading material to meet their growing love and pleasure for reading





Supply grows

Demand for literature will rise and stakeholders will create an enabling environment for affordable, multi-lingual, appropriate literature to be made available through various access points.





Demand grows

As reading is normalised and reading behaviour is widespread in society and as people derive more pleasure from reading and see the benefits of reading.





Reading increases

As reading is normalised and reading behaviour is widespread in society and as people derive more pleasure from reading and see the benefits of reading.

2023 National Reading Survey

KEY FINDINGS:



ACCESS TO READING MATERIALS

Among book owners, the number of books at home is increasing, but 63% of households still do not have a single fiction or nonfiction book.

The percentage of adults who live in a home with 11–20 books has increased from 4% in 2016 to 17%, and the percentage with more than 20 books has increased from 3% to 15%.

People usually get books from stationery stores, borrowing from friends and family, schools, second-hand booksellers and specialised book shops, followed by supermarkets and libraries.

Although 87% of people have some print materials at home, including religious books, newspapers, magazines, dictionaries and textbooks, more than 3 in 5 people (63%) still do not have any fiction or nonfiction books at home. This is similar to the 2016 finding that 58% of homes had no books. This suggests that once people own some books they tend to accumulate more, but little progress has been made in shifting non-book owners to book owners.

METHOD

The National Reading Survey is a nationally representative survey of 4,250 South African adults aged 16 and above. The data was collected in late 2022 and early 2023. Participants were recruited through face-to-face stratified sampling and interviewed by phone or face-to-face. Survey results were weighted by age, race and province for analysis.

The survey included questions on reading practices, reading motivation and identity, access to reading materials, reading with children, digital reading, language preferences, libraries and demographics.

The questionnaire and final dataset are available at www.readingbarometersa.org, along with a technical report on the survey and analysis methodology.



READING WITH CHILDREN

More adults are reading with children, and most adults believe it is important, but they do not have enough children's books.

In 2023, 52% of adults who live with children read with them (up from 35% in 2016). About three-quarters of these (73%) do so at least two or three times a week.

It's not just wealthier, urban people who read with kids: it happens across class, race and urban-rural divides. Owning any number of books (not only children's books) makes people more likely to read to children, and the effect is cumulative - people with more books are most likely to read.

More people recognise the benefits of reading with children: 93% of adults who live with children (including some who do not read themselves) agree that reading improves school performance. In 2016, agreement with the same statements was low.

65% of homes with children under age 10 do not have a single picture book,

However, action lags behind awareness — and many homes still lack access to reading materials. 65% of homes with children under age 10 do not have a single picture book, and only 10% have more than 10 picture books. Only 31% of adults said their oldest child owned a book by the age of 5. This means most South African children arrive at school without important early home learning experiences.

The biggest barrier to reading with children is lack of time, according to both adults who read with children (82% would read more if they had more time) and those who don't (47% don't read because they lack time). More than three-quarters of adults who read with children would also read more if they felt more confident as readers; and if they had more interesting, free, relatable reading material in preferred languages.



DIGITAL READING

Digital reading has grown significantly, although access remains unequal, and many readers still prefer paper.

55% of adults read online materials, up from 7% in 2016. (This excludes social media.) Online news, magazines and religious materials are most popular. A quarter of adults have read an ebook, and 20% own at least one (up from 11% in 2016).

Digital reading predominantly happens on small screens. 84% of internet users use a smartphone; just 7% use computers and 1% use tablets.

Despite popular perceptions that social media use detracts from "real reading," this study found that they tend to occur together. People who spend 11–20 hours a week on social media are also more than twice as likely to read long texts regularly. But access challenges remain. 27% of adults do not have internet access, and another 18% say their access is not reliable. People without internet access are more likely to be over age 50, rural, less educated (incomplete secondary or less), and have lower household incomes.

And despite digital reading's growth, print remains popular. Almost half of book readers still prefer print (48%), while 1 in 5 prefer digital books (the rest enjoy both formats). People who read less frequently overwhelmingly prefer print materials, though young people are more likely to read digitally. And caregivers still want print: only 5% of adults who live with children read digital materials with them.



LANGUAGES

South Africans are multilingual readers. People want to read in African languages, especially less active readers, but not enough texts are available.

This report uses "African languages" to refer to the nine national languages excluding Afrikaans and English. Most African language speakers are multilingual readers, who enjoy reading in both African languages and English.

Demand for reading in African languages is high. Overall, 76% of African language speakers who read for enjoyment want to read in African languages. More active readers tend to prefer both African languages and English, while

less active readers are less likely to prefer English. This suggests that Africanlanguage materials may support less prolific readers to read more.

Access to African language materials, for adults and children, still lags behind English and Afrikaans, and is unequal across languages. Of people who have any books at home, 97% of people who mainly speak English have at least one book in English, and 78% of Afrikaans speakers have a book in Afrikaans. This drops to 68% for isiXhosa and isiZulu speakers, 64% for Sepedi, 56% for Setswana, 52% for Sesotho and 51% for Setswana speakers. (Sample sizes for isiNdebele, Tshivenda and Xitsonga were too small to draw reliable conclusions, but these numbers were significantly lower.) The same trend is echoed in children's books, with similar percentages.



LIBRARIES

Libraries remain important places for reading, but are still not accessible to all, and many users don't borrow books.

58% of adults have access to a community library, but this is highly unequal by province, ranging from 86% in the Western Cape to 20% in the Eastern Cape. Those who need libraries most — people with less income, less education and in rural areas — have the least access

Despite Covid-era closures, libraries seem to have "bounced back": 28% of South African adults have visited a community library in the last year (27% in 2016), and 19% use a library once a month or more. Students and residents of small towns are most likely to use libraries regularly.

17% of adults use community libraries to read, but only 8% borrow books (7% in 2016). People who use libraries for reading (rather than just meetings or internet access) are more likely to live in small towns, own books (especially those who own fewer than 20 books), have a monthly household income below R12 800, like to talk about reading with friends and family, and self-identify as an occasional, regular or passionate reader.

Among book readers, the percentage of people who usually get books from libraries has declined sharply in recent decades: from 48% in 2006 to 24% in 2016 to 17% in 2023. However, libraries are the top preferred location for people to pick up free reading materials to keep and own (43% of adults).

Three in four community library users are happy with the library as it is, and 9% are concerned about external factors (such as the distance from home or the cost of transport). For those who do not use libraries, disinterest in reading and transport costs are the main barriers.

Numbers at a glance

Access to reading materials

have some print materials at home (newspaper, magazine, religious book, dictionary or textbook)

have at least one fiction or nonfiction book

have at least one book at home (including religious texts, dictionaries and textbooks)

have at least one children's

25% have no books

43% have 1-10 books

17% have 11-20 books

O/ have 21-30 O books

80/n have more than 30 books

Reading practices

read for any reason, including for enjoyment, information or communication





Motivation and identity

Adults who self-identify as readers read more Positive attitudes towards reading have increased since 2016

Reading with children

of adults agree that reading with children improves school performance

of adults who live with children read with them (up from 35% in 2016) 1



What do they read?

29% readers from school



35% of homes with children under 10 have at least one picture book

10% have more than 10 picture books

31% of adults said their child owned a book by the age of 5

50/o of adults use digital materials to read with children

What would help people read with children more?

- More time
 - More interesting, free, relatable material in preferred languages
 - More confidence

1: National survey into the reading and book reading behaviour of adult South Africans (2016). South African Book Development Council.

The 2023 National Reading Survey (NRS) is a nationally representative survey that describes access to reading materials, attitudes towards reading, reading practices and barriers to reading in South Africa. 4,250 adults ages 16+ were recruited through face-to-face stratified sampling and interviewed by phone or in person. Results were weighted by age, race and province.

Digital reading

of adults read online materials, excluding social media (up from 7% in 2016) 1 of adults have read an ebook





Most popular: online news, magazines and blogs, religious material

Less active readers prefer print Young people are more likely to read digitally

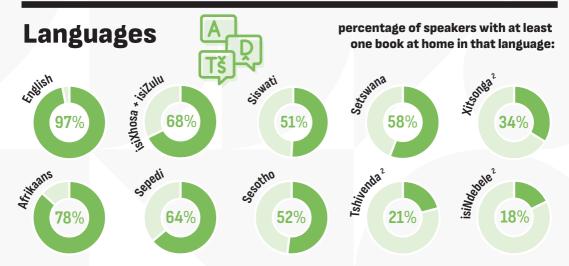
Book readers prefer:







34% both



Libraries

of adults have access to a community library

visited a library in the last year

visit at

a month

libraries

borrow books

least once

2: Sample sizes in Xitsonga, Tshivenda and isiNdebele were not large enough to be representative

People with and without children use

Reading cultures:

How do South Africans read?



There is not one right way to read: people read for different reasons and in different ways. The project defines a reading culture as a set of beliefs, social practices, and material cultures related to reading that are shaped by how people perceive their environment and make choices in response to it. It also recognises that multiple reading cultures exist in our highly unequal and diverse context.

To understand South Africa's diverse reading cultures, the survey asked about three distinct reasons people read — for enjoyment (entertainment or relaxation), for information (to gather information — e.g. newspapers, work, study), and for communication (letters, SMS/chat, social media, email). It asked about a wide variety of materials, including religious texts, digital materials and social media, and explored language choices and preferences.

We built six multi-indicator indices to analyse key dimensions of reading:



2
Habits
(Frequency)

Volume (Amount **Depth** (Length &

Motivation & identity Materials access (Types, formats & access channels).

Reading for enjoyment, reading frequently, and reading books and long texts (whether print or digital) bring deeper advantages to the reader and society, and so we weighted these reading activities more heavily in the indices than reading short texts or reading to communicate.

When we analysed and clustered the data along these indices, five distinct reading cultures emerged, which we have represented as "Reader Personas." Although structural inequality affects access to reading materials and libraries, each Persona that emerged from the data included people from across South Africa's diverse and unequal society.

The Personas can help people working in reading promotion to understand different audiences – beyond traditional markers such as class, education, employment status or location – and develop targeted messaging and strategies to encourage more reading within each of these groups.

Nonreaders

"Reading is valuable, but it's not for me"

Key characteristics:

Little print material at home. Little internet or smartphone use. Older, not economically active, less educated.

Targeted messaging:

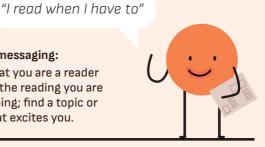
Find opportunities to tell and listen to stories; motivate young people to read.

Functional readers

of SA population

Targeted messaging:

Believe that you are a reader and value the reading you are already doing; find a topic or author that excites you.



Key characteristics:

Use mobile phones to communicate and get information they need; minimal social media use. May have religious books, but little else. Prefer paper.

Occasional readers

of SA population

"I read but it's not a big part of my life"

"I read to stay connected and know what's happening"

Key characteristics:

Read fiction, non-fiction, news and magazines, but low volume. Own <10 books. Rarely read long texts. Have internet access but prefer paper.



Targeted messaging:

Find a topic or an author that excites you; make reading more of a habit.

Regular readers

Share your favourite reads with others; try longer texts.

Targeted messaging:



Key characteristics:

Read frequently. Own >10 books. Use social media. Read online, but half prefer paper. Visit libraries regularly Read long texts less frequently.

Committed readers

of SA population

Key characteristics:

Read daily at high-volume. Own >10 books (print and ebooks); read paper and digital equally. Get books from libraries. Read long texts often.

"I love reading and it's part of my everyday life"

Targeted messaging:

Share your favourite reads with others; influence people in your social circles to read.



2023 National Reading Barometer

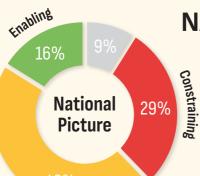
The National Reading Barometer maps the health of the South African reading ecosystem. It brings together findings from the 2023 National Reading Survey and published secondary data, including data on both adult and child reading, to provide a holistic view of what enables and constrains reading in South Africa.

The Barometer assesses four dimensions of the reading ecosystem:

- **1. Reading Ability:** early literacy, primary school reading outcomes, youth literacy and adult literacy levels.
- **2. Reading Materials Access:** book ownership, access through libraries, the publishing industry, free reading material distribution and digital access.
- **3. Institutional Framework:** the policy environment, investment in reading (government budgets and private sector funding), and the education system's capacity to teach reading.
- **4. Reading Motivation and Practice:** the degree to which adults self-identify as readers, regularly read for enjoyment and information, regularly read books and regularly read with children.

In total, the Barometer is composed of 55 measures. Each measure's current status is assessed against a target or standard and coded as "enabling" (green), "emerging" (amber) or "constraining" (red). Cutoff points are based on existing sector targets; international comparison to other low- or middle-income countries (LMICs); equity considerations; and consultation with data owners. Where data is missing, out of date or not yet available, a measure is captured as grey. This results in an aggregated assessment for each dimension and for the full South African reading ecosystem, as well as recommendations to improve data collection.

A full description of data sources and cutoff points is available at www.readingbarometersa.org.



Emerging

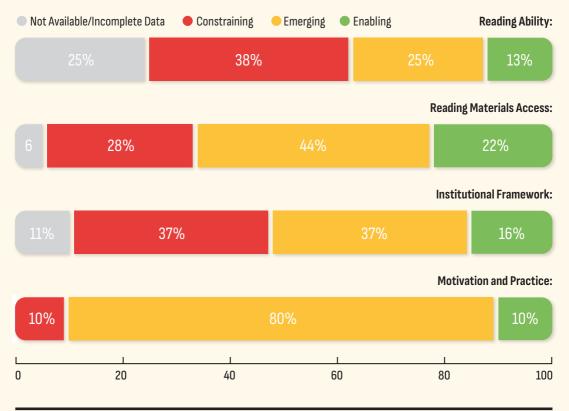
NATIONAL PICTURE

Considering all 55 measures of the National Reading Barometer, the South African reading ecosystem is predominantly "emerging" (46% of measures), and "constraining" (29% of measures), although 16% of measures are "enabling." (see Left).

When considering the four dimensions of the ecosystem, Motivation and Practice is predominantly "emerging", even though the other dimensions also have a spread of "enabling"

and "constraining" measures. This suggests that South Africans' reading choices are somewhat resilient to "constraining" conditions (people who wish to read will do so, even if it is difficult), but that a more "enabling" environment across Reading Ability, Reading Materials Access and Institutional Framework would support more widespread reading.

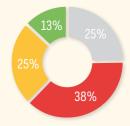
Ability, Access, Institutional Framework and Motivation and Practice



BAROMETER MEASURES

READING ABILITY

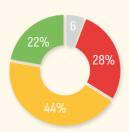
South Africa has unequal early learning outcomes and extremely poor primary school literacy, but reaches acceptable levels of basic youth and adult literacy by international comparison.



#	INDICATOR	DATA SOURCE	YEAR	PERFORMANCE	RATING
RA1	% of children 'on track' for early literacy at age 4/5 who attend an early learning programme	Thrive by Five Index	2021	55%	Constraining
RA2	Percentage points gap between Quintile 5 and Quintile 1&2 children 'on track' for early literacy at age 4/5	Thrive by Five Index	2021	17%	Emerging
RA3	% of Foundation Phase learners meeting DBE reading literacy benchmarks	FUNS	n/a	n/a	Not yet available
RA4	Degree of inequality in learners meeting DBE reading literacy benchmarks	FUNS	n/a	n/a	Not yet available
RA5	% of Grade 4 learners who can read for meaning (and average PIRLS score)	PIRLS	2021	19% (score 288)	Constraining
RA6	Change in % of Grade 4 learners who can read for meaning (and average PIRLS score)	PIRLS	2021	-3% (score -32)	Constraining
RA7	% of youth ages 15-24 who are functionally literate	World Bank	2019	98%	Enabling
RA8	% of adults ages 15+ who are functionally literate	World Bank	2019	95%	Emerging

READING MATERIALS ACCESS

Libraries are an effective but under-resourced public service. The formal publishing industry produces high volumes of materials and is technically skilled, diversified and commercially strong, especially for a middle-income country, but producing and distributing reading materials at all affordability levels and for all language preferences remains challenging. Digital access is growing but remains unequally distributed. Most households still do not have any fiction, nonfiction or children's books, and few have more than 20 books (though this number is growing).



#	INDICATOR	DATA SOURCE	YEAR	PERFORMANCE	RATING
RM1	Libraries per population: national ratio	NLSA	2022	1:31,000	Emerging
RM2	Libraries per population: number of provinces meeting target ratio	NLSA	2022	4	Constraining
RM3	Libraries budget as % of draft library Norms & Standards requirements	DSAC budget report + CLSG evaluation	2022/3	58%	Constraining
RM4	Number of new materials procured by public libraries (and as % of target)	DSAC CLSG evaluation	2022	276,031 (95%)	Enabling
RM5	Number of librarians (and average # per library)	DSAC budget report + CLSG evaluation	2022/3	2563 (1.3 per library)	Constraining
RM6	% of adults who have used a library in the past year	NRS	2023	28%	Emerging
RM7	% of library users satisfied with library services	NRS	2023	75%	Enabling
RM8	% of Public Ordinary Operational Schools with stocked libraries and/or classroom libraries	SMS	2022	n/a	Not available
RM9	Number of publishers in South Africa	PASA Survey	2022	150-200	Enabling
RM10	% of educational titles (print and digital) published in African languages	PASA Survey	2022	3.70%	Emerging
RM11	% of trade publishing revenue from books (print and digital) published in African languages	PASA Survey	2022	0.13%	Constraining
RM12	Number of non-serial items deposited with National Library of South Africa	NLSA Annual Report	2022	10035 (165 per million)	Enabling
RM13	Number of free printed reading materials for children produced and distributed by civil society	Compiled for NRB	2023	>6,011,130 (0.54 per child <1)	Emerging
RM14	% of adults who live with children that have used free printed reading materials	NRS	2023	42%	Emerging
RM15	% of adult population with internet access	World Bank	2020	70%	Emerging
RM16	Cost of 1GB of data in relation to global median	cable.co.uk	2022	26% above global median	Constraining
RM17	% of households with any fiction or nonfiction print books	NRS	2022	37%	Emerging
RM18	% of households with children <10 with any children's books	NRS	2022	35%	Emerging

■ Not Available/Incomplete Data ■ Constraining ■ Emerging ■ Enabling

INSTITUTIONAL FRAMEWORK

This project highlight areas where reading in South Africa is moving in a positive direction, and areas where more effort and attention is needed. Key recommendations are outlined below.

To make progress in these areas, collaboration is critical. Government, business, civil society, publishing, researchers and activists need to agree on priorities, goals and action plans to create a society where reading can flourish..



#	INDICATOR	DATA SOURCE	YEAR	PERFORMANCE	RATING
IF1	National DBE has policy framework and capacity to hold provinces accountable for reading literacy policy directives and budget use	DBE qualitative assessment	2023	Policy framework and capacity insufficient	Emerging
IF2	Provincial DoEs and Treasuries allocate and use budgets in line with policy directives that prioritise reading literacy	DBE qualitative assessment	2023	Inconsistent allocation, use and reporting	Not yet available
IF3	Provincial LTSM budgets are clearly ringfenced and fully utilised	Treasury data	2023	Difficult to isolate LTSM budget/spend in most provinces	Not yet available
IF4	Total value and % of CSI funding spent on literacy	Trialogue	2022	~R479.6m (4.4% of CSI funding)	Emerging
IF5	LTSM policy is adopted and implemented	DBE	2023	Draft done 2018, waiting for passage of BELA	Constraining
IF6	Benchmarks for reading fluency are established in all languages	DBE	2023	Benchmarks launched, FUNS assessments initiated	Enabling
IF7	National standardised assessments to monitor reading ability developed and implemented	DBE	2023	Thrive by 5, ELNA, FUNS and Systemic Evaluations launched	Enabling
IF8	Inclusive education policy is in place and implemented	DBE	2023	In place, but under- resourced and ineffective	Emerging
IF9	National Reading Plan is developed, regularly monitored and reported on	DBE	2023	MTSF in place, revised plan under development	Emerging
IF10	Zero-rating policy for educational websites is in place and implemented	DCDT, DGMT	2023	In place, but no implementation mechanism	Emerging
IF11	Language in Education Policy is in place and implemented	DBE	2023	In place, but inconsistent implementation	Emerging
IF12	Library and Information Services Bill is passed	DSAC	2023	Draft done 2018, stalled in consultation	Constraining

IF13	Libraries Norms and Standards are in place and being progressively realised	DSAC	2023	Draft done 2013; never passed	Constraining
IF14	Library procurement processes enable flexible and timeous procurement	DSAC	2023	Bound by generic procurement rules	Constraining
IF15	VAT is not charged on books	SARS	2023	Books are not VAT- exempt	Constraining
IF16	Imported books do not carry tariffs	SARS	2023	No tariffs	Enabling
IF17	Quality of initial teacher education programmes for teaching reading in African languages	CoPAL	2022	Insufficient	Constraining
IF18	Ratio of new teachers to projected teacher demand	RESEP	2022	69%	Constraining
IF19	Number of institutional Litasa members	Litasa	2023	62	Emerging



READING MOTIVATION AND PRACTICE

Overall, reading culture is best characterised as emerging. Agreement with positive statements about reading is high, and more adults are reading with children than in 2016, but only around a third of adults identify strongly as a reader or read books frequently.

#	INDICATOR	DATA SOURCE	YEAR	PERFORMANCE	RATING
MP1	% of adults with a strong 'reader' identity	NRS	2023	35%	Emerging
MP2	% of adults who frequently read for enjoyment	NRS	2023	48%	Emerging
MP3	% of adults who frequently read for information	NRS	2023	53%	Emerging
MP4	% of youth who frequently read for enjoyment	NRS	2023	52%	Emerging
MP5	% of youth who frequently read for information	NRS	2023	59%	Emerging
MP6	% of adults who frequently read fiction or nonfiction books (paper or digital)	NRS	2023	32%	Constraining
MP7	% of adults who read digital materials (excluding social media)	NRS	2023	55%	Emerging
MP8	% of adults living with children who read to them	NRS	2023	52%	Emerging
MP9	% of adults living with children who read to them before they can talk	NRS	2023	35%	Emerging
MP10	% of adults who agree that reading with children at home is valuable for their schooling	NRS	2023	93%	Enabling

Recommendations

This project highlights areas where reading in South Africa is moving in a positive direction, and areas where more effort and attention is needed. Key recommendations are outlined below.

To make progress in these areas, collaboration is critical. Government, business, civil society, publishing, researchers and activists need to agree on priorities, goals and action plans to create a society where reading can flourish.

ACCESS TO READING MATERIALS

- Run large-scale campaigns to get a few books into every home.
- Ensure every classroom has a library; ensure children borrow books from schools; and work towards every child owning an anthology of storybooks and an anthology of graded readers.
- Increase accessibility of free and low-cost print reading materials in African languages at people's preferred pickup points libraries, post offices, schools, supermarkets/retail stores and clinics.
- Release libraries from generic government procurement systems so they can acquire new reading materials quickly and in response to user interests.

READING WITH CHILDREN

In addition to increasing access to children's books as noted above:

- Continue promoting reading with children, and introduce more nuanced messaging that:
 - Focuses on building caregivers' confidence (any amount is good; give it a go; don't worry about doing it right);
 - Focuses on starting early, before children can talk or read themselves;
 - Raises more awareness about where to access free and low-cost reading materials, including libraries, schools, stationery shops, supermarkets, secondhand booksellers, and digital platforms (including Nal'ibali, the African Storybook Project and Book Dash).





DIGITAL READING

- Reduce barriers to internet access to enable more reading.
- Shift the narrative: using social media and reading for enjoyment are not a zero-sum game. Use social media, like Facebook and TikTok, to draw people into other types of reading.
- Recognise that less active readers and most parents prefer print; in reading campaigns, use appropriate materials for the target audience and age group.



LANGUAGES

In addition to increasing access to free and low-cost materials and enabling more effective library procurement as noted above:

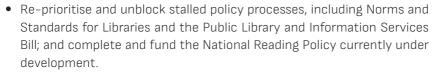
- Provide more support to authors who write in African languages, including those who self-publish and sell their books directly to the public, and showcase them through awards.
- Include African language materials in programmes targeting less active readers.
- Expand initiatives that provide free African language reading material beyond young children to teens and adults.



LIBRARIES

- Continue to increase accessibility and promote libraries in communities.
- Raise more awareness about libraries' digital services, such as checking out ebooks.
- Develop strategies to retain young library users as they grow older.
- Make it easier and more enticing for library users to borrow books for example, by streamlining sign-up requirements, running campaigns and removing late fines.
- Collaborate with campaigns that give away free reading materials on a large scale, such as the Nal'ibali campaign, Book Dash and others, to distribute via libraries.

POLICIES





 Develop distinct measures for policy adoption and quality of implementation and improve mechanisms to facilitate and monitor policy implementation.

DATA

- Consolidate existing data on publishing and libraries so that budgets, service levels, and spatial and language distribution of materials can be seen and tracked more accurately.
- As a literacy sector, set clearer targets for desirable reading ecosystem outcomes and clarify collective pathways to achieving those targets.

FURTHER RESEARCH

- Investigate the relationship between demographics, socio-economic status and reading practices in more detail. Preliminary analysis found that these relationships were not as strong as anticipated and that factors like reader identity and access to books were more strongly predictive of reading behaviours - but this needs to be explored in more detail.
- Investigate teen reading practices to understand the degree to which parents' perceptions of these are accurate, the role of digital reading, and interaction between social media and longer-form reading.
- Interrogate the relationship between poor literacy skills in Grade 4 yet high levels of reported reading activity by older teens.
- Explore whether owning just a few books is a catalyst that further increases book ownership and reading practices over time.
- Gauge demand for African language materials among specific audiences and for different types of reading material.



ACKNOWLEDGEMENTS

The National Reading Barometer project was led by the Nal'ibali Trust, in partnership with the National Library of South Africa (NLSA). It was funded by the NLSA, DGMT, the Zenex Foundation and the National Education Collaboration Trust (NECT). Social Surveys Africa implemented the survey and Social Impact Insights led data analysis on behalf of Social Surveys Africa. twenty8zero7 led communications, with branding and design by Polygram.

A steering committee shaped the project's direction and strategy and provided governance and oversight. Its members represented basic education, libraries, literacy non-profits, academia. philanthropy, publishing community activism, and included: Bafana Mtini (Khutsong Literacy Club), Catherine Langsford/ Nadeema Musthan (Litasa), Dorothy Dyer (FunDza), Heleen Hofmeyr (RESEP), Janita Low (independent), Kentse Radebe (DGMT), Kulula Manona (DBE), Lauren Fok (Zenex Foundation), Lorraine Marneweck (NECT), Nazeem Hardy (Liasa), Nokuthula Musa (NLSA), Ngabakazi Gina (Nal'ibali), Ntsiki Ntusikazi (Wordworks), Smangele Mathebula (SAIDE), Stanford Ndlovu (Jakes Gerwel Fellowship) and Takalani Muloiwa (Wits University).

• Project lead: Nal'ibali Trust

 Anchor partner: National Library of South Africa (NLSA)

• Funders: NLSA, DGMT, NECT, Zenex Foundation

• Survey: Social Surveys Africa

• Data analysis: Social Impact Insights on behalf of Social Surveys Africa

• Communications: twenty8zero7

• Design and Branding: Gaelen Pinnock

• Video: Another Love Productions

 Web design: Monge Tlaka and the Neil Butcher and Associates (NBA) team





www.readingbarometersa.org



info@readingbarometersa.org



/BarometerSA



/ReadingBarometerSA



@readingbarometersa



@Readingbarometersa



/national-reading-barometer-south-africa

FOR MORE INFORMATION

Visit www.readingbarometersa.org to access the following:

- The full dataset and questionnaire
- A technical report on survey methodology and analysis
- "What kind of a reader are you?" quiz
- Special issue briefs on reading with children, digital reading, languages and libraries
- Resources for NGOs
- Latest news and analysis

